#### Hazardous Waste and Tire Incineration in the U.S. and Mexican Cement Industries: Environmental and Health Problems

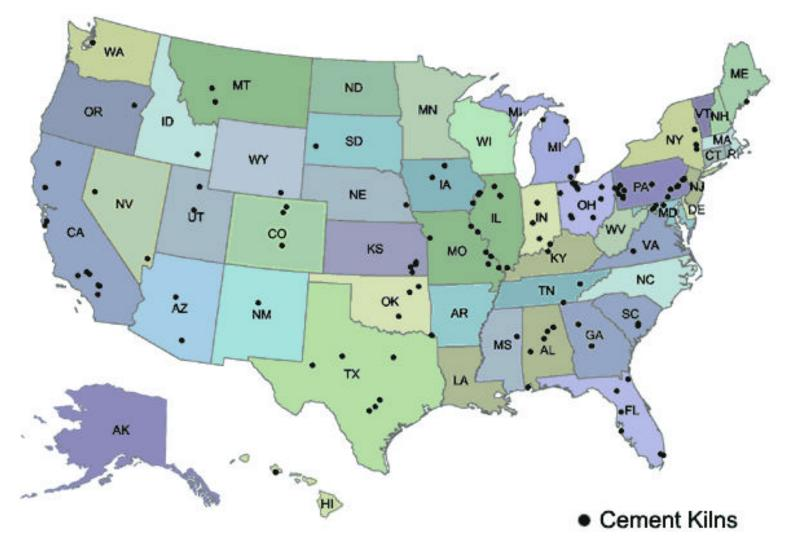


#### Mike Ewall and Katy Nicholson Energy Justice Network

(Nov 2005; updated Nov 2007)

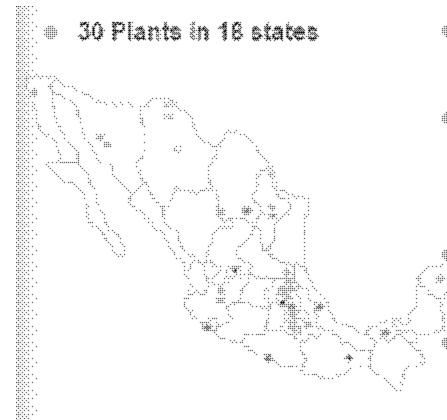
#### www.EnergyJustice.net/cementkilns/

## Cement Processing in US



**Source:** *Map*, EarthJustice (http://www.earthjustice.org/news/cement\_kilns/cement\_kilns.html), *List of Plants*, EPA Dec 31<sup>st</sup>, 1997 (http://www.epa.gov/ttn/atw/pcem/plantlis.pdf), *Original List*, US and Canadian Portland Cement Industry: Plant Information Summary, 2003 (For Purchase)

### Cement Plants in Mexico



- Dominated by CEMEX (15), APASCO (6).
- Production has risen slightly since 93 (9%) and exports substantially (110%), but less than expected

Both GCC and CEMEX have invested directly in U.S. market

Lafarge entered the Mexican market, purchasing a plant in Central Mexico

Source: "Energy Use in the Cement Industry in North America, Emissions, Waste Generation and Pollution Control, 1990-2001," 2003, p11. (http://www.cec.org/files/pdf/ECONOMY/Session1-2-Jacott-Reed-Winfield\_en.pdf)

# Making Cement

- Entire process is environmentally destructive
  - Extraction and mining of limestone
  - Transportation of materials
  - Combustion in kilns
  - Toxic ash (cement kiln dust)
- Cement Kilns
  - Very energy-intensive, especially wet kilns.
  - Major air pollution sources, even when only burning fossil fuels. Worse when burning tires or hazardous waste.

## **Cement Production Process**

- Extraction of prime materials: limestone (70%) and other materials like clay, aluminum oxide, iron, shale and silica.
- Materials are ground and stored separately.
- Material is measured to achieve a specific combination, depending upon the type of cement desired, and ground to produce a very fine powder. Powder is pumped to silos, where the blend is standardized.
- The blend is placed in long, rotating kilns, where it is heated at high temperatures (approximately 1,500 degrees centigrade), causing chemical and physical reactions. This process where heat is used to break down the material is called "calcination." A new material is formed, which is called pre-cement or "clinker," which are composed of small balls about the size of a nut.
- The clinker is ground up, combined with gypsum and packaged. When this product – cement – is mixed with sand, stone, other materials and water, concrete is produced.
- The calcination process, turning the limestone into clinker in the kiln, is the fundamental step described above. This process requires a substantial amount of energy, provided by the burning of fuels, which are injected at the opposite end of the kiln, and it represents the major economic cost in cement production.

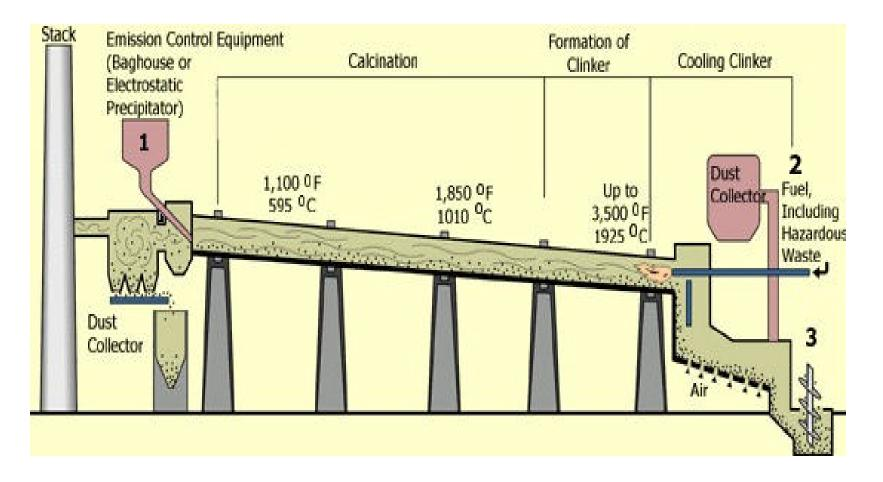


# Wet and Dry Process Kilns

- Wet Process (old process)
  - Material ground using a rotating ball mill with water
  - Resulting slurry is fed to rotary kiln
  - Processing temperatures of 1450°C
  - Uses more energy (burns more fuels) than dry process
- Dry Process (new process)
  - Material ground using a rotating ball or vertical roller mill
  - Resulting kiln feed blended and sent to a preheater tower and rotary kiln
- For both rotary kiln fired with energy-intense flame
- "Clinker" is cooled for handling

Source: Essroc Italcementi Group (http://www.essroc.com/default.aspx?pageid=183)

# Dry Process of a Cement Kiln



Source: Texas Environmental Profiles (http://www.texasep.org/html/wst/wst\_4imn\_incin.html)

# Energy Use in Cement Kilns

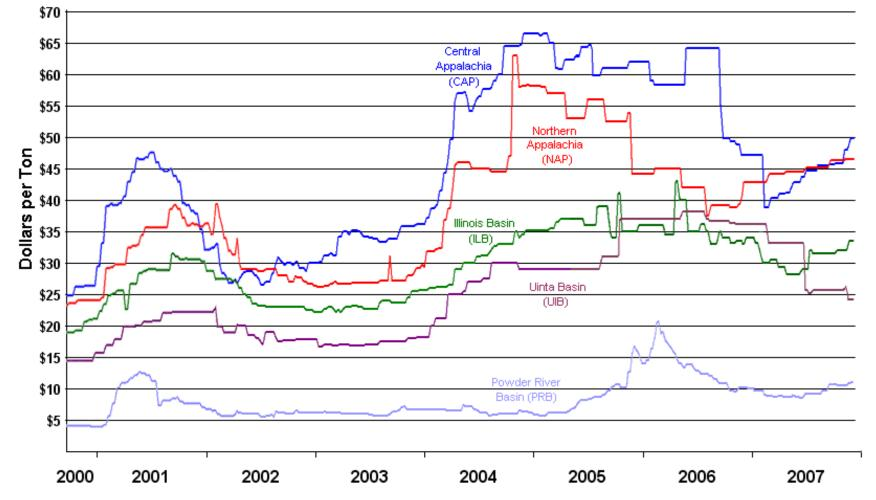
- One ton of cement requires an average of 4.4 million Btu
- Equivalent to 400 pounds of coal
- Types of Fuel Used
  - Coal
  - Oil
  - Petroleum coke
  - Natural gas

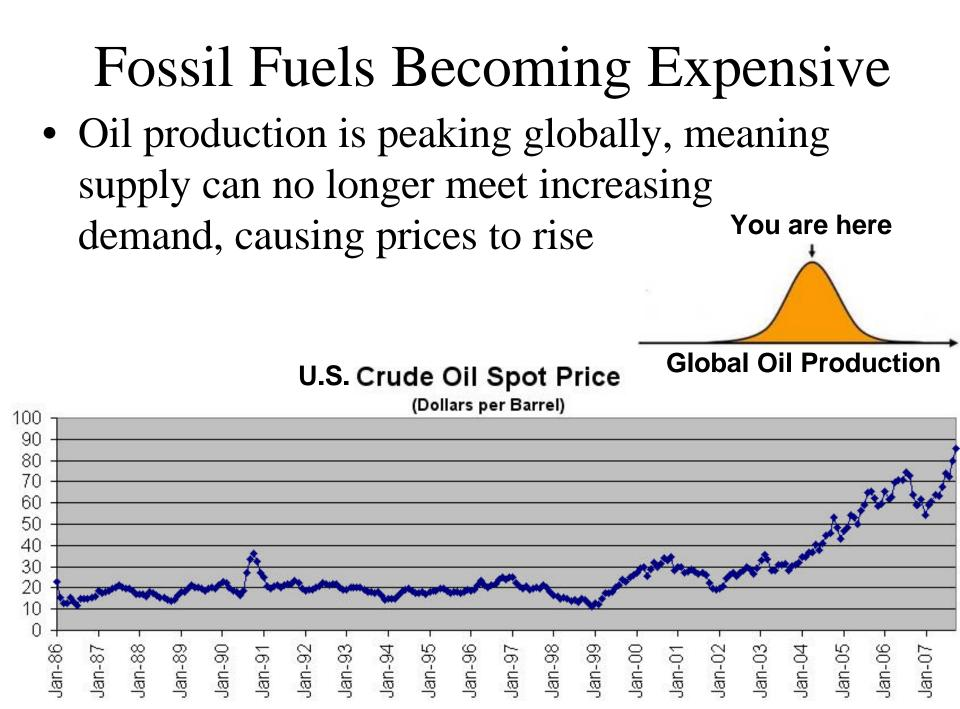
- -Hazardous Waste
- -Tire Derived Fuel
- -Municipal Solid Waste
- -Plastics
- -Sewage Sludge

Source: American Lung Association (http://www.mindfully.org/Air/Cement-Kilns-Burning-Waste4.htm)

# Fossil Fuels Becoming Expensive

• Coal prices climbing as global demand increases (U.S., China...), partially due to rising oil and gas prices



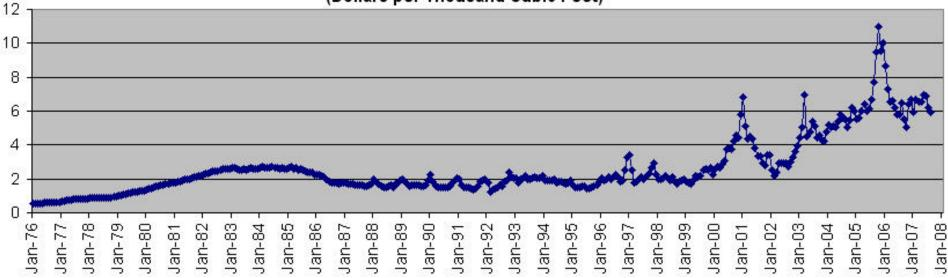


# Fossil Fuels Becoming Expensive

- Natural gas production peaked in North America; will peak globally around 2020
- Prices have tripled in recent years
- Mexico used to export gas to the U.S. and now imports from U.S.

#### U.S. Natural Gas Wellhead Price

(Dollars per Thousand Cubic Feet)

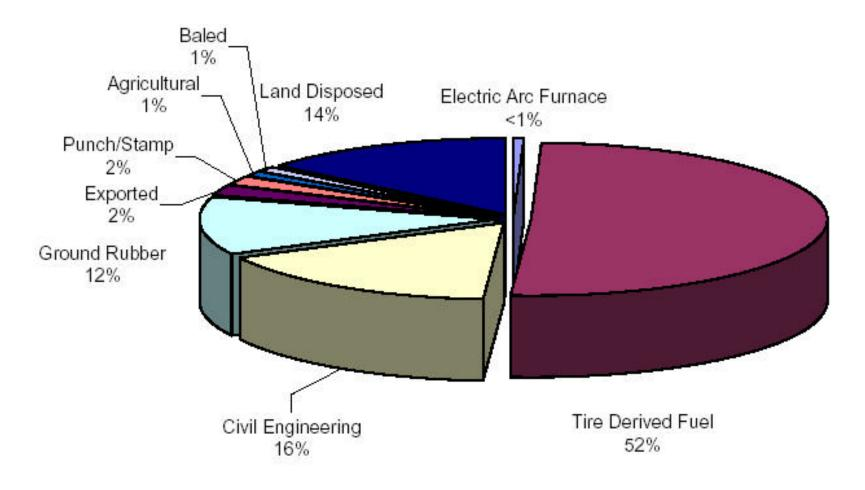


# Why use Alternative Fuels?

- Diversify Fuel Use
- Tax Incentives
- Government grants and loans
- Environmental "Benefits"
- Waste Disposal Profits

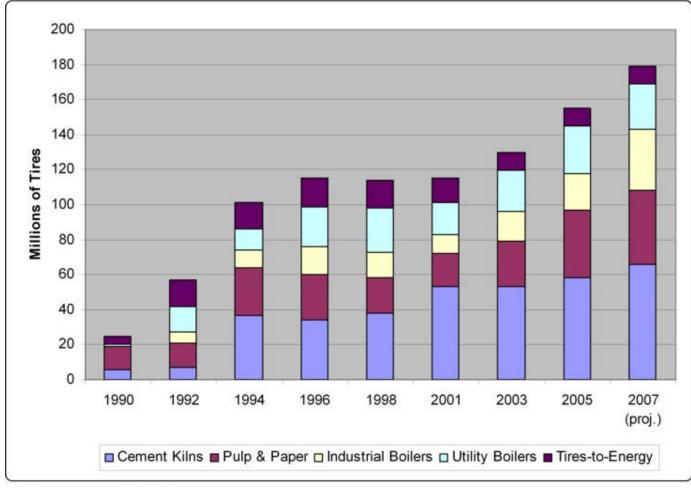
### Tire Incineration in U.S.

• 52% of U.S. scrap tires are burned



# Tire Incineration Increasing in U.S.

#### U.S. Tire-derived Fuel Market Distribution Trends, 1990 – 2007



© Rubber Manufacturers Association, 2006.

#### 2005 US Scrap Tire Market Summary

(millions of tires)

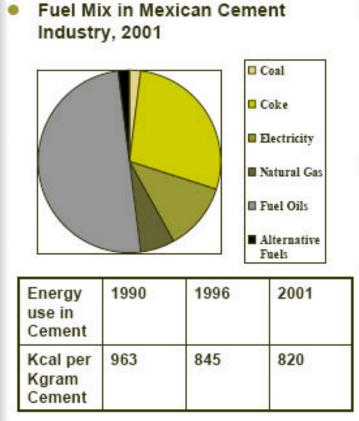
Tire-Derived Fuel (TDF)	
Cement Kilns	58.0
Pulp & Paper Mills	39.0
Electric Utilities	27.0
Dedicated Tire Incineration	10.0
Industrial Boilers	21.0
Total TDF	155.1
Products	
Ground Rubber	37.5
Cut/Punched/Stamped	6.1
Civil Engineering	49.2
Misc./Agriculture	3.1
Electric Arc Furnaces	1.3
Export	6.9
TOTAL USE	259.2
TOTAL GENERATION	299.2

- 37% of U.S. tire burning is done in cement kilns
- U.S. Cement kilns burn 19% of all U.S. scrap tires
- These are also very polluting and have been fought by community groups

### Cement Kiln Incineration in Mexico

- Early 1990s cement companies allowed to burn "alternative fuels" on one-year authorizations
- 1996 SEMARNAT signs agreement with cement companies to continue allowing waste burning and to develop standards
- 2001 agreement with cement industry is extended
- Dec 2002 official standards for burning "alternative wastes" approved
- Nearly all cement kilns now allowed to burn 5%-30% alternative fuels
- Currently six cement kilns in Mexico that are burning tires:
  - CEMEX Ensenada
  - CEMEX Hermosillo
  - CEMEX Monterrey
  - CEMEX Colima
  - Cementos Apasco plant in Apaxco
  - Cementos de Chihuahua plant in Samalayuca

# Fuels in Mexican Cement Industry



- All plants are more efficient dry variety and cement industry has made substantial improvements in energy efficiency, particularly in early 1990s.
- Recent shift in use from Fuel Oils to Fuel Oils, Petroleum Coke, Coal and Alternative Fuels.
- Shift due to unstableness of fuel oils, better prices of petroleum coke and regulatory incentives and cost of alternatives

Source: "Energy Use in the Cement Industry in North America, Emissions, Waste Generation and Pollution Control, 1990-2001," 2003, p12. (http://www.cec.org/files/pdf/ECONOMY/Session1-2-Jacott-Reed-Winfield\_en.pdf)

# Alternative Fuels in Mexican Cement Industry

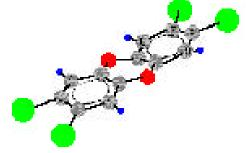
Used Oils and Solvents **Bottoms of Distillation Columns** Paints, Thinners, Varnishes **Contaminated Hydrocarbons** Greases and Waxes **Organic and Refining Sludge** Perforation Cuts **Contaminated Solids** Used Catalytic Converters

Resins **Textiles** Leather Rubber Woods **Plastics** Papers Tires **Contaminated Soils** 

Source: Table 31 (p46) in Jacott, M., et al. "Energy Use in the Cement Industry in North America: Emissions, Waste Generation and Pollution Control, 1990-2001," May 2003. http://www.texascenter.org/publications/cement.pdf

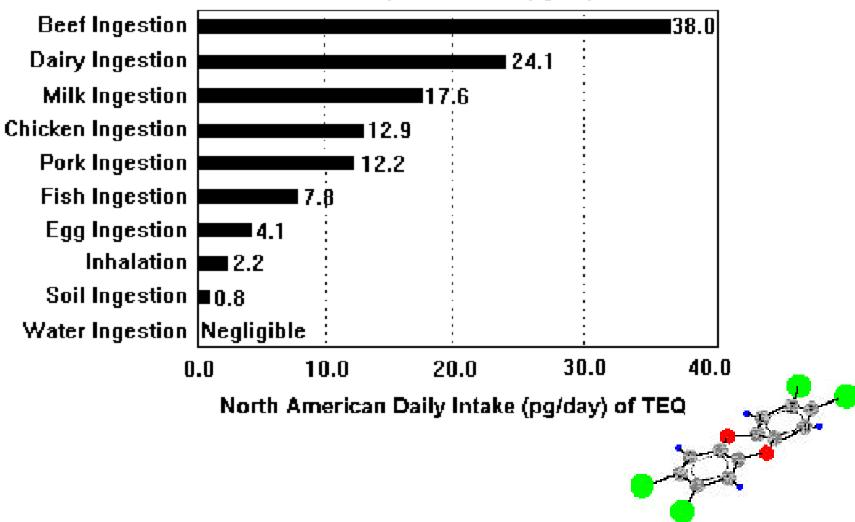
## **Dioxin Facts**

- Dioxins and furans are the most toxic chemicals known to science
- Dioxins cause infertility, learning disabilities, endometriosis, birth defects, sexual reproductive disorders, damage to the immune system, cancer and more.
- 93% of dioxin exposure is from eating meat and dairy products.



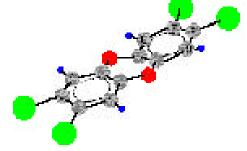
### Exposure to Dioxins

Total Exposure = 119 pg/day



## How to make dioxin

- Dioxins are created by burning hydrocarbons (fossil fuels, tires, hazardous wastes) with chlorine (present in coal, tires and some hazardous wastes) in the presence of oxygen.
- Dioxin emissions increase when:
  - More chlorine is in the fuel/waste stream
  - Certain metal catalysts are present
  - The gases stay in a low temperature range (200-450° C)



#### **Pollutants Released by Cement Kilns**

- Carbon dioxide (global warming gas)
- Acid Gases, Nitrogen Oxides, Sulfur Dioxide, Particulate Matter
- 19 heavy metals, including lead, mercury, cadmium and chromium VI
- Products of Incomplete Combustion (PICs), including dioxins, furans and Polycyclic Aromatic Hydrocarbons (PAHs)

Source: http://www.texascenter.org/publications/kiln.htm

#### **Pollutants Released by Cement Kilns**

- "Upset" events in cement kilns operation trigger increased emissions from the stack and "fugitive" (non-stack) emissions from the cement kiln itself.
- When handling, storing and burning liquid hazardous wastes, fugitive emissions can be released from numerous points at ground level such as the seals on the cement kiln, vents and pressure release valves, the storage tanks, and transfer points from the storage tanks through the pumps and into the rotary kiln.

### **Test Burns are Unreliable**

- Emissions estimates and regulatory enforcement usually based on infrequent testing under optimal conditions
- Tests don't reflect startup, shutdown and upset conditions
- Tests are usually done with careful attention paid to temperature, air flow and other operating conditions
- May take multiple samples until one passes
- Tests are very infrequent

### **Continuous Emissions Monitors**

- Only generally used for sulfur oxides (SOx), nitrogen oxides (NOx), oxygen (O2), carbon monoxide (CO) and opacity (indirectly monitoring particulate matter)
- Technology now exists to continuously monitor:

Ammonia (NH4) Carbon Dioxide (CO2) Hydrogen Sulfide (H2S) Acid Gases: Sulfuric Acid (H2SO4) Hydrofluoric Acid (HF) Hydrochloric Acid (HCI) Products of Incomplete Combustion (PICs): Dioxins & Furans Polycyclic Aromatic Hydrocarbons (PAHs) Volatile Organic Compounds (VOCs) Metals:

Antimony (Sb) Arsenic (As) Barium (Ba) Cadmium (Cd) Chromium (Cr) Lead (Pb) Manganese (Mn) Mercury (Hg) Silver (Ag) Nickel (Ni) Zinc (Zn) ...and more

#### www.ejnet.org/toxics/cems.html

# Cement Kiln Dust (CKD) in U.S.

- Large amounts of fine material given off and carried out by flow of hot gas within cement kiln
- Collected using pollution control systems like cyclones, electrostatic precipitators, or baghouses, and is then landfilled either on or off site.
- 4 million tons of CKD disposed of each year
- In 1990, average of 9 tons of CKD produced for every 100 tons of clinker.
- Dry process cement kilns generally produce more CKD
- Some CKD is "recycled" into the cement product.

Source: Beneficial Use of Solid Waste in Maine (http://useit.umaine.edu/materials/ckd/general\_information.htm)

# "Beneficial" Uses

- Not considered hazardous waste by US EPA
- Soil Stabilization
- Stabilization and Solidification of Waste
- Cement Replacement
- Asphalt Pavement
- Mine Fill
- Crop Enhancer



# What's in Cement Kiln Dust?

- Calcium Oxide
- Toxic metals: Arsenic, Chromium, Cadmium, Antimony, Barium, Beryllium, Lead, Silver, Mercury, Thallium, Selenium, Nickel
- Dioxin, Furans



The whistle-blower's video shows piles of dust almost three feet deep that bury the roof of a small building at Cemex.

# Cement Kiln Dust More Toxic when Burning Hazardous Waste Hazardous Waste Fuels vs. Traditional Fuels

- Hazardous Waste either emitted into air, absorbed into CKD, or into clinker (final product)
- Using hazardous waste produces 104% more cement kiln dust by volume
- Lead concentrations 250% higher
- Cadmium concentrations 150% higher
- Chromium concentrations 50% higher
- Selenium concentrations 100% higher
- 700 times more dioxin

Source: EPA, Report to Congress on CKD, December 1993) Source: Downwinders (http://www.downwindersatrisk.org/DownwindersAtRisk-100FactsAboutTheIncineration.htm)



### **Tire Pile Problems**

- Tires cause health problems (mosquitoes)
- Can catch fire
- Expensive to get rid of
- Not many import restrictions on tires being sent to Mexico
- 40 million tires per year go obsolete in Mexico

#### Stockpiled Tires in Border Cities.

México	Estimated tires in piles
Mexicali	5,000,000
Ciudad Juárez	3,000,000
Matamoros	800,000
Reynosa	500,000
Nuevo Laredo	100,000
Piedras Negras	50,000
Ciudad Acuna	50,000
Texas	
El Paso	75,000



## Tire Derived Fuel – US EPA

General Information

- In 2003: 130 million scrap tires used as fuel (45% of amount generated)
- Shredded or whole tires used

#### Claimed Advantages

- Tires produce the same amount of energy as oil and 25% more energy than coal
- The ash residues from TDF may contain a lower heavy metals content than some coals.
- Results in lower NOx emissions when compared to many U.S. coals, particularly the high-sulfur coals.

#### EPA

• The Agency supports the responsible use of tires in Portland cement kilns and other industrial facilities



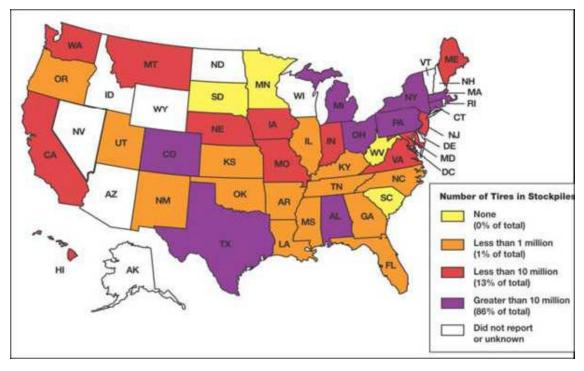
## Mexico – US Tires

- Many millions of scrap tires are located on the Mexico-U.S. border
- "Border 2012 has the intention of reutilizing the tires generated by the clean-up for productive purposes, such as recycling or reuse"
- Border 2012 is a ten-year program lead by the U.S. Environmental Protectin Agency and Mexico's Secretaria de Medio Ambiente y Rucursos Naturales (SEMARNAT).



## Mexico – US Tires

 Texas, California and Colorado are among the U.S. states with the largest stockpiles of tires





# Chemical Composition of Tires

Typical types of materials used to manufacture tires:

Synthetic Rubber Natural Rubber Sulfur and sulfur compounds Silica Phenolic resin Oil: aromatic, naphthenic, paraffinic Fabric: Polyester, Nylon, Etc. Petroleum waxes Pigments: zinc oxide, titanium dioxide, etc. Carbon black Fatty acids Inert materials Steel Wire

Source: U.S. Rubber Manufacturers Association / Scrap Tire Management Council



# Chemical Composition of Tires

Description	% By Weight, as Received			
Moisture	0.62			
Ash	4.78			
Carbon	83.87			
Hydrogen	7.09			
Nitrogen	0.24			
Sulfur	1.23			
Oxygen (by difference)	2.17			
Total	100			
Elemental Mineral Analysis (Oxide Form)				
Zinc	1.52			
Calcium	0.378			
Iron	0.321			
Chlorine	0.149			
Chromium	0.0097			
Fluoride	0.001			
Cadmium	0.0006			
Lead	0.0065			

High zinc levels in tires prevent cement kilns from using high percentages of tire-derived fuel, as the zinc presents a problem for formation of Portland cement, making it harden too quickly

Tires have lots of zinc in the steel belted radials and since tires may be burned whole rather than removing the steel belts, there are major challenges if the zinc content is too high.

Representative Analysis of TDF Produced By WRI

(Source: TDF Produced From Scrap Tires with 96+% Wire Removed)

Source: U.S. Rubber Manufacturers Association / Scrap Tire Management Council



# Chemical Composition of Tire Ash

COMPOUND	SAMPLE 1	SAMPLE 2	AVERAGE
Total Carbon %	0.071	0.258	0.164
Aluminum	0.128	0.283	0.206
Arsenic	0.002		0.001
Cadmium	0.001	0.001	0.001
Chromium	0.978	0.068	0.523
Copper	0.255	0.32	0.288
Iron	95.713	96.721	96.217
Lead	0.001	0.001	0.001
Magnesium	0.058	0.059	0.058
Manganese	0.058	0.307	0.416
Nickel	0.241	0.093	0.167
Potassium	0.01	0.015	0.012
Silicon	0.34	0.246	0.293
Sodium	0.851	0.701	0.776
Zinc	0.052	0.16	0.106
Tin	0.007	0.006	0.006
Sulfur	0.766	0.762	0.764

Preliminary Results Of Slag (Bottom Ash) Analysis

Source: U.S. Rubber Manufacturers Association / Scrap Tire Management Council



# Chemical Composition of Tire Ash

Contents.	Weight b	y Percentage
Zinc		51.48%
Lead		0.22%
Iron		6.33%
Chromium		0.03%
Copper		0.55%
Nickel		0.03%
Arsenic		0.02%
Aluminum		0.76%
Magnesium		0.50%
Sodium		0.01%
Potassium		0.01%
Magesium Dioxide		0.36%
Tin		0.03%
Silicon		6.85%
Cadmium		0.05%
Carbon		32.20%
	Total	99.43%

Note: These results are from incineration of 100% tire fuel.

Sources: Radian Corporation, Results From Sampling and Analysis of Wastes From the Gummi Mayer Tire Incinerator, May 1985.

Source: U.S. Rubber Manufacturers Association / Scrap Tire Management Council



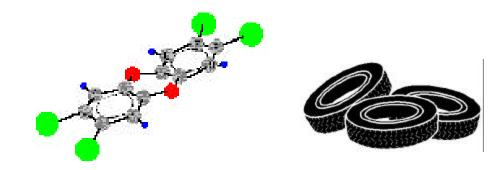
# Chlorine in Tires

- Aromatic extender oils
- "Salt-bath" vulcanization process
- Halogenated butyl rubber liners
- California study: Tires have 2-5 times the chlorine level of western coal
- EPA survey: chlorine levels in tires to be 2% higher than the national average for bituminous coal



# Dioxin Emissions from Tire Burning

Data From	TDF Content (% TDF compared to 100% coal)	Dioxins/Furans
4 California Cement Kilns	<20%	Increased between 53% and 100%
		Increased 37% and 247% in two tests
5 Canadian Cement Kilns		Decreased 54% and 55% in two other tests
		Dioxins increased 139-184%
Victorville, CA Cement Kiln	24.60%	Furans increased 129%
Cupertino, CA Cement Kiln		Increased 30%
		Dioxins increased 398% and 1,425% in two
		tests
Davenport, CA Cement Kiln	30%	Furans increased 58% and 2,230% in two tests
Davenport, CA Cement Kiln	20%	Increased 25%
Lucerne Valley, CA Cement Kiln	20%	Dioxins and some dibenzofurans increased
Chester, PA Paper Mill	4-8%	Increased 4,140%
U Iowa, Iowa City, IA Industrial		
Boiler	4%	Decreased 44%
U Iowa, Iowa City, IA Industrial		
Boiler	8%	Decreased 83%



## Tire Derived Fuel Emissions

- Data on emissions from tire burning varies
- Some studies compare a mixture of tires and coal to 100% coal; others compare to other mixtures of fuels
- Chemical composition of coal can vary by coal type and region
- Data is from cement kilns, paper mills or other industrial boilers
- Operating conditions may vary



### Tire Derived Fuel Emissions

Common trends in comparing TDF/coal mixture to 100% coal

INCREASE	POSSIBLY INCREASES	DECREASE
Chromium	Arsenic	Fluoride
Copper	Barium	Nitrogen Oxides
Lead	Beryllium	
Nickel	Cadmium	
Zinc	Chlorine	
Dioxins/Furans	Hydrochloric Acid	
PCBs	Magnesium	
PAHs	Manganese	
Sulfur Dioxide	Mercury	
Carbon Monoxide		
Benzene		



# Whole vs. Chipped Tires

- Whole tires are harder to burn, resulting in less complete combustion and more pollution
- Chipping tires is more expensive and the burning of whole tires is increasing



# Alternatives to Burning Tires

- Source Reduction
- Toxics Use Reduction
- Reuse (Retreading)
- Recycling
- Devulcanization
- Rubberized Asphalt Concrete
- Monofills



## Hazardous Waste Fuel – U.S.

- 14 cement kilns and 3 light-weight aggregate kilns currently burn hazardous waste in the U.S.
- Of the 7.3 million tons of hazardous waste that is managed off-site (commercially) each year in the US
  - 2.4 million tons are burned
  - About 1.4 million tons (about 19%) were burned in cement or light-weight aggregate kilns in 2003
- This is down from 37 kilns in 1994, when 90% of commercially incinerated liquid hazardous wastes were burned in kilns



### Hazardous Waste Chemical Composition

- Residues from industrial / commercial painting operations, paint solids, spent solvents
- Metal cleaning fluids
- Electronic industry solvents (these materials include chlorinated/fluorocarbon solvents); trace metals contained become part of the cement
- Cleaning solvents
- Oil refinery wastes
- Tank bottoms / "still bottoms" sludges can contain metals mixed in with liquids from bottoms of chemical drums



### Cement Kilns & Hazardous Waste

- Cement kilns not designed for hazardous waste incineration
- National air pollution regulations are full of loopholes
  - Cement kilns have mass air flows 5-6 times higher than hazardous waste incinerators, but emissions limits allow similar *concentrations*
  - Ashes and scrubber wastes from hazardous waste incinerators are legally considered hazardous waste, but cement kiln dust is not.



#### Cement Kilns & Hazardous Waste

Facility Total Annual	Factor Difference
Emissions	
TXI* = 23,995 tpy	12X higher than all 3 Commercial HWI combined.
$AEI^* = 744 \text{ tpy}$	32.25X lower than TXI
$LAI^* = 645 tpy$	37.30X lower than TXI
$CWM^* = 598 tpy$	40.12X lower than TXI

Hazardous waste incinerator data is 1995 annual tons; TXI's is 1997 draft air permit.

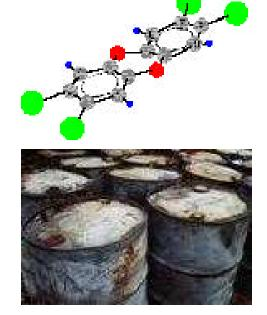
TPY = tons per year

- \* TXI is Texas Industries Inc. Midlothian Cement Kiln Complex. Data from draft TNRCC air permit.
- \* AEI is American EnviroTech's commercial hazardous waste incinerator in Channelview, Harris County, Texas that was permitted by TNRCC but never built. Data from TNRCC air permit.
- \* LAI is Laidlaw's (formerly Rollins Environmental Services) commercial hazardous waste incinerator in Deer Park, Harris County, Texas. Now called Safety-Kleen. Data from TNRCC air permit.
- \* CWM is Chemical Waste Management's commercial hazardous waste incinerator at Port Arthur, Jefferson County, Texas. Data from TNRCC air permit.



#### Dioxin Emissions Affected by Temperature

	Kilns burning hazardous waste mean emission factor (nondetect values set equal to zero) (ng/kg clinker produced)		
Congener/ congener group	APCD inlet temperature >232 °C	APCD inlet temperature <232 °C	
2,3,7,8-TCDD	3.38	0.02	
1.2.3.7.8-PeCDD	4.28	0.13	
1,2,3,4,7,8-HxCDD	4.85	0.29	
1.2.3.6.7.8-HxCDD	6.93	0.42	
1.2.3.7.8.9-HxCDD	9.55	0.4	
1,2,3,4,6,7,8-HpCDD	27.05	3.16	
OCDD	18.61	1.08	
2,3,7,8-TCDF	36.26	3.24	
1,2,3,7,8-PeCDF	13.36	0.23	
2.3.4.7.8-PeCDF	23.48	0.65	
1,2,3,4,7,8-HxCDF	22.24	0.55	
1.2.3.6.7.8-HxCDF	8.46	0.27	
1,2,3,7,8,9-HxCDF	0.96	0.06	
2,3,4,6,7,8-HxCDF	13.33	0.52	
1,2,3,4,6,7,8-HpCDF	7.73	0.34	
1,2,3,4,7,8,9-HpCDF	2.16	0.16	
OCDF	2.51	0.37	
Total I-TEQ <sub>DF</sub>	28.58	1.04	
Total TEQ <sub>DF</sub> -WHO <sub>98</sub>	30.7	1.11	
Total TCDD	406.76	1.78	
Total PeCDD	608.65	0.89	
Total HxCDD	845.99	0.69	
Total HpCDD	192.99	0.42	
Total OCDD	18.61	1.08	
Total TCDF	295.72	11.52	
Total PeCDF	127.99	3.83	
Total HxCDF	50.75	1.88	
Total HpCDF	8.36	0.47	
Total OCDF	2.51	0.37	
Total CDD/CDF	2,558.33	22.92	



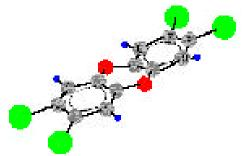
Source: The Inventory of Sources and Environmental Releases of Dioxin-Like compounds in the United States: The Year 2000 Update (External Review draft, March 2005; EPA/600/p-03/002A

#### Hazardous Waste Burning = 21 times higher Dioxin Emissions

Table 5-4. National emission estimates for cement kilns for reference years 1987 and 1995

		sion factor clinker)	Activity level	Annual TE (g/	1. 1. 1. 1. 1. 1. 1. 1. 1. 1. 1. 1. 1. 1
Category	I-TEQ <sub>DF</sub>	TEQ <sub>DF</sub> - WHO <sub>98</sub>	(billion kg clinker/yr)	I-TEQ <sub>DF</sub>	TEQ <sub>DF</sub> - WHO <sub>98</sub>
	Refer	ence year 19	987	50	
Hazardous waste >232 °C	28.58	30.7	3.8	108.6	116.7
Hazardous waste <232 °C	1.04	1.11	1	1	1.1
Nonhazardous waste	0.26	0.27	47.2	12.3	12.7
TOTAL	19 (d)		52	122	131
	Refei	ence year 1	995		
Hazardous waste >232 °C	28.58	30.7	5.04	144	154.7
Hazardous waste <232 °C	1.04	1.11	1.26	1.3	1.4
Nonhazardous waste	0.26	0.27	61.3	15.9	16.6
					111111111111
TOTAL			67.6	161	173
TOTAL Table 5-5. National e year 2000	TEQ CO concent	nates for cen CD/CDF trations clinker)			Q emission
Table 5-5. National e	TEQ CO concent	CD/CDF trations	nent kilns for Activity	reference Annual TE	Q emission
Table 5-5. National e year 2000	TEQ CO concent (ng/kg o	CD/CDF trations clinker) TEQ <sub>DF</sub> -	nent kilns for Activity level (billion kg	reference Annual TE (g/	Q emission yr) TEQ <sub>DF</sub> -
Table 5-5. National e year 2000 Category	TEQ CO concent (ng/kg o I-TEQ <sub>DF</sub>	CD/CDF trations clinker) TEQ <sub>DF</sub> - WHO <sub>98</sub>	nent kilns for Activity level (billion kg clinker/yr)	reference Annual TE (g/ I-TEQ <sub>DF</sub>	Q emission yr) TEQ <sub>DF</sub> - WHO <sub>98</sub>

Source: The Inventory of Sources and Environmental Releases of Dioxin-Like compounds in the United States: The Year 2000 Update (External Review draft, March 2005; EPA/600/p-03/002A





#### Hazardous Waste Burning = 11,667 Times Higher Dioxin Levels in Cement Kiln Dust

	CKD beneficially reused on or off site		CKD sent to a landfill for disposal		
Category	CDD/CDF concentration (ng I- TEQ <sub>DF</sub> /kg of CKD)	Activity level (million kg tons CKD/yr)	Annual TEQ CDD/CDF concentration (g/yr)	Activity level (million kg tons CKD/yr)	Annual TEQ CDD/CDF concentration (g/yr)
		Referenc	e year 1987		
HW kilns NHW kilns	35 0.003	120 632	4.2 0.0019	426 2,230	14.9 0.0067
		Referenc	e year 1995		
HW kilns NHW kilns	35 0.003	104 547	3.6 0.0016	505 2,642	17.7 0.0079
		Referenc	e year 2000		6 0
HW kilns NHW kilns	35 0.003	94 480	3.3 0.0014	365 1,858	12.8 0.0056

Source: The Inventory of Sources and Environmental Releases of Dioxin-Like compounds in the United States: The Year 2000 Update (External Review draft, March 2005; EPA/600/p-03/002A

# Keystone Cement's Dirty History

- 1976 Started burning hazardous waste
- early 1990's Applied for increase in amount of waste burned
  - Opposed by community group and school parent-teacher group
- 1992 Revealed that computer data had been altered to hide permit violations Permit application suspended
- 1995 Applied to burn 55 additional types of waste and increase burn rate Opposed by community group and school parent-teacher group State asked for health risk assessment
- 7/1997 Reapplied to burn more waste, but...
- 12/1997 Hazardous waste fuel tank overheated, 1-mile evacuation Community calls for better safety controls, monitoring & record keeping
- 8/1999 Application withdrawn



#### "Green" Cement

- In 2007, the cities of Dallas, Texas and Fort Worth, Texas passed ordinances banning their cities' purchase of cement produced in energy-intensive wet kilns
- Concentrated solar power can be used for cement manufacturing, avoiding the need for burning fossil fuels or wastes.
- With carbon taxes, this could even be made cost effective

Source: "Economic Assessment Of The Industrial Solar Production Of Lime" http://solar.web.psi.ch/data/publications/pdf2/lime\_Annex2004.pdf

#### Public Relations / Trade Associations

- Cement Kiln Recycling Coalition (www.ckrc.com)
- Environmental Technology Council (www.etc.org)
- Association for Responsible Thermal Treatment (ARTT) [Hazardous waste incinerator industry group that oposed cement kiln incineration. ARTT shut down in mid-1990s]



## For more information...

- Energy Justice Network: www.energyjustice.net/tires/ www.energyjustice.net/cementkilns/
- GAIA: www.no-burn.org
- American Lung Association report: www.mindfully.org/Air/Cement-Kilns-Burning-Waste.htm
- Downwinders at Risk www.downwindersatrisk.org
- Montanans Against Toxic Burning www.notoxicburning.org
- Texas Center for Policy Studies www.texascenter.org/tires/
- Alberni Environmental Coalition www.portaec.net/local/tireburning/
- Friends of Hudson www.friendsofhudson.com
- Citizens Against the New Kiln (UK) www.cank.org.uk
- Email lists:
  - To subscribe to email networks for activists fighting tire burning or cement kilns, contact Mike Ewall at catalyst@actionpa.org